

INTRODUCING
THE STAR
PERFORMER
LG NeON²



UP TO 345 WATTS
LG CELLO DESIGN
6,000PA LOAD



LG N_ON°2



LG NeON® 2 – BETTER. MORE EFFICIENT. GUARANTEED.

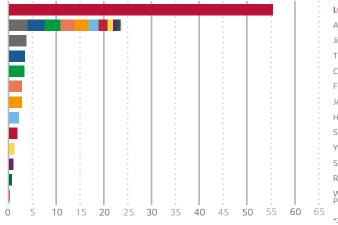
LG's NeON® 2 solar module now offers even more performance. Featuring a classy new design and with a total of 60 cells, it can withstand a load of 6,000Pa. LG is extending its product warranty from 15 to 25 years and improving its linear performance guarantee to at least 89.6 % of nominal output after 25 years.

LOCAL GUARANTOR, GLOBAL SECURITY

LG Solar is part of LG Electronics, a global and financially strong company, with over 50 years of experience.

Good to know: LG Electronics is the warrantor for your solar modules. LG Electronics has been present in Europe with many local subsidiaries for decades.

The Warrantor's 2017 Global Sales in Billions of US Dollars



LG Electronics	\$55.4bn
All below combined	\$23.7bn
Jinko Solar*	\$3.9bn
Trina Solar*	\$3.5bn
Canadian Solar*	\$3.4bn
First Solar*	\$2.9bn
JA Solar*	\$2.9bn
Hanwha Q Cells*	\$2.2bn
Sunpower*	\$1.9bn
Yingli*	\$1.2bn
Suntech*	\$0.9bn
REC Solar*	\$0.6bn
Winaico/Win Win Precision Tech*	\$0.15bn

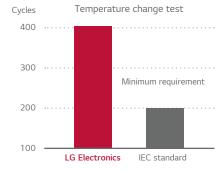
*2017 Annual Financial Statements

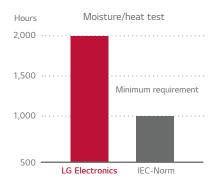
EXCELLENT QUALITY, INDEPENDENTLY TESTED

You can rely on LG. We test our products with double the intensity specified in the IEC standard. This quality is valued by installers across Europe, which is why they have awarded our LG solar modules the "Top Brand PV" stamp of quality for the highest recommendation rates for the fourth time in a row.









HIGHER OUTPUT, HIGHER YIELD

Semiconductor industry know-how is used to achieve a more even cell surface and thus increase efficiency up to over 21%. The module can evenly apply incident light from both the front and back of the cell, making LG NeON® 2 cells more efficient than conventional solar cells and producing a higher yield.

POWERFUL DESIGN, GUARANTEED ROBUST (LG STANDARD)*

With reinforced frame design, LG NeON $^{\circ}$ 2 can endure a front load up to 6,000Pa (represents snow height of normal snow of more than 1,8 meters) and a rear load up to 5,400Pa (represents wind speed of up to 93 m/s, compare max. wind speed of Hurricane Katrina 2005 of max. 75 m/s).



^{*} Module fully complies with the new IEC 61215-2: 2016 test procedures which confirmed 5.400 Pa front and 4.000 Pa rear side load. LG made internal tests to confirm 6.000 Pa front and 4.000 Pa rear side load also with new IEC 61215-2: 2016 norms. Further tests are on-going. Unless these tests turn out differently, LG confirms 6.000 Pa / 5.400 Pa.

** 1) 1st year. min. 98 %. 2) After 2nd year. max. 0.35 % annual degradation. 3) Min. 89.6 % for 25 years.

LG NeON® 2

LG345N1C-V5 | LG340N1C-V5 LG335N1C-V5 | LG330N1C-V5

60 Cells


LG's new module, NeON® 2, adopts CELLO technology. CELLO technology replaces 3 busbars with 12 thin wires to enhance power output and reliability.

NeON® 2 demonstrates LG's efforts to increase customer's values beyond efficiency. It features enhanced warranty, durability, performance under real environment, and aesthetic design suitable for roofs.









KFY FFATURES



Enhanced Performance Warranty

LG NeON® 2 has an enhanced performance warranty. The annual degradation has fallen from -0.5 %/year to -0.35 %/year.



Better Performance on a Sunny Day

LG NeON® 2 now performs better on sunny days thanks to its improved temperature coefficient.



Enhanced Product warranty

LG has extended the warranty of the LG NeON® 2 to 25 years, which is among the top of industry standards.



High Power Output

Compared with previous models, the LG NeON® 2 has been designed to significantly enhance its output efficiency making it efficient even in limited space.



Double-Sided Cell Structure

The rear of the cell used in LG NeON® 2 will contribute to generation, just like the front; the light beam reflected from the rear of the module is reabsorbed to generate a great amount of additional power.

About LG Electronics

Mechanical Properties

Mechanical Properties			
Cells	6 x 10		
Cell Vendor	LG		
Cell Type	Monocrystalline/N-type		
Cell Dimensions	161.7 x 161.7 mm		
# of Busbar	12 (Multi Wire Busbar)		
Dimensions (L x W x H)	1,686 x 1,016 x 40 mm		
Weight	17.1 kg		
Mechanical Test Load*:	6,000Pa (Front)		
Mechanical lest Load :	5,400Pa (Rear)		
Junction Box	IP68 with 3 Bypass Diodes		
Length of Cables	2 x 1,000 mm		
Front cover	Tempered Glass with AR Coating		
Frame	Anodized Aluminum		

^{*} Manufacturer Declaration according to IEC 61215 : 2005 (Preliminary) #Mechanical Test Loads 5400 Pa / 4000 Pa based on IEC61215-2 : 2016 (Test Load = Design Load x Safety Factor (1.5))

od W/o

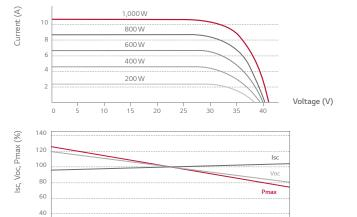
Certifications and Warranty				
Certifications	IEC 61215-1/-1-1/2:2016, IEC 61730-1/2:2016			
	OHSAS 18001, PV CYCLE			
	ISO 9001, ISO 14001, ISO 50001			
Ammonia Corrosion Test	IEC 62716 : 2013			
Salt Mist Corrosion Test	IEC 61701 : 2012 Severity 6			
Module Fire Performance	Class C, Fire Class 1 (Italy)			
Product Warranty	25 years			
Output Warranty of Pmax (Measurement Tolerance ± 3%)	25 years linear warranty ¹			

¹ 1) 1st year: min. 98 %. 2) After 2nd year: max. 0.35 % annual degradation. 3) Min. 89.6 % for 25 years

Temperature Coefficients

Temperature Coerncients		
NOCT	42 ± 3 ℃	
Pmpp	-0.36 %/°C	
Voc	-0.27 %/°C	
Isc	0.03 %/℃	

Characteristic Curves



Electrical Properties (STC²)

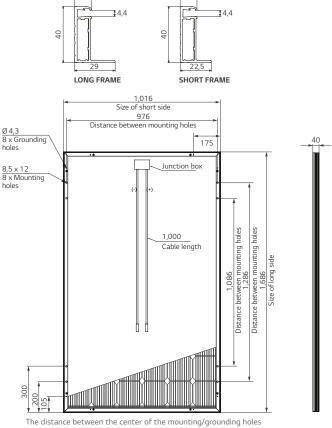
Model		LG345	LG340	LG335	LG330	
Maximum Power Pmax	[W]	345	340	335	330	
MPP Voltage Vmpp	[V]	34,9	34.5	34.1	33.7	
MPP Current Impp	[A]	9.89	9.86	9.83	9.80	
Open Circuit Voltage Voc	[V]	41.2	41.1	41.0	40.9	
Short Circuit Current Isc	[A]	10.57	10.53	10.49	10.45	
Module Efficiency	[%]	20.1	19.8	19.6	19.3	
Operating Temperature	[°C]	-40 ~ +90				
Maximum System Voltage	[V]	1,000				
Maximum Series Fuse Rating	[A]	20				
Power Tolerance	[%]	0 ~ +3				

 $^{^{2}}$ 1) STC (Standard Test Condition): Irradiance 1,000 W/m², Module Temperature 25 °C, AM 1.5.

Electrical Properties (NMOT)

Model		LG345	LG340	LG335	LG330
Maximum Power Pmax	[W]	258	254	250	246
MPP Voltage Vmpp	[V]	32.7	32.3	31.9	31.5
MPP Current Impp	[A]	7.89	7.86	7.84	7.83
Open Circuit Voltage Voc	[V]	38.7	38.6	38.5	38.4
Short Circuit Current Isc	[A]	8.50	8.47	8.43	8.40

Dimensions (mm)





-25

20

LG Electronics Deutschland GmbH All details in this data sheet comply with DIN EN 50380. Subject to errors and alterations. Alfred-Herrhausen-Allee 3–5 65760 Eschborn, Germany E-mail: solar-marketing@lge.de www.lg.com/uk/business/solar Date: 02/2019 Document: DS-N1C-V5-EN-201902

Temperature (°C)

75

EU Solar Business Group

