
Introducing the new star performer



25 LG
Product and Performance Warranty

Up to 420 watts LG Cello Design 6,000PA load





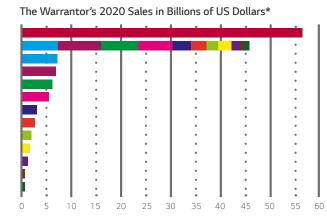
LG NeON® H+ - Better. More efficient. Guaranteed.

The new LG NeON® H⁻ solar module now offers even more performance. Equipped with half-cut technology, it provides up to 420 watts and withstands a pressure of 6,000 Pa. In addition, the LG NeON® H⁻ offers a 25-year product and performance guarantee for more performance and reliability.

Local guarantor, global security

LG Solar is part of LG Electronics, a global and financially strong company, with over 60 years of experience.

Good to know: LG Electronics is the warrantor for your solar modules. LG Electronics has been present in Europe with many local subsidiaries for decades.



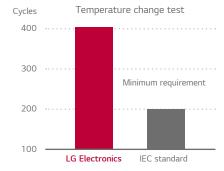
LG Electronics \$56.450bn All below combined \$45.197bn \$7.731bn LONGi* Tongwei Solar* \$6.159bn Wacker* \$5.361bn linko Solar³ \$5 1 3hn Trina Solar* \$4.167bn \$3.767bn JA Solar* Canadian Solar* \$3.476bn Hanwha Q CELLS* \$3.115bn First Solar* \$2.711bn GCL Polv* \$2.116bn SunPower Corp.* \$1.424bn

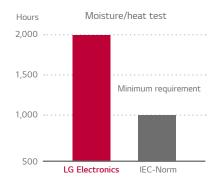
*2020 Annual Financial Statements of all company income - not only for solar:

Excellent quality, independently tested

You can rely on LG. We test our products with double the intensity specified in the IEC standard. This quality is valued by installers across Europe, which is why they have awarded our LG solar modules the "Top Brand PV" stamp of quality for the highest recommendation rates for the eighth time in a row.







Higher output, higher yield

Semiconductor industry know-how is used to achieve a more even cell surface and thus increase efficiency up to over 21%. The module can evenly apply incident light from both the front and back of the cell, making LG cells more efficient than conventional solar cells and producing a higher yield.

Powerful design, guaranteed robust (LG standard)*

With reinforced frame design, LG NeON® H⁻ can endure a front load up to 6,000Pa (represents snow height of normal snow of more than 1,8 meters) and a rear load up to 5,400Pa (represents wind speed of up to 93 m/s, compare max. wind speed of Hurricane Katrina 2005 of max. 75 m/s).



^{*} Module fully complies with the new IEC 61215-2: 2016 test procedures which confirmed 5.400 Pa front and 4.000 Pa rear side load. LG made internal tests to confirm 6.000 Pa front and 5.400 Pa rear side load also with new IEC 61215-2: 2016 norms. Further tests are on-going. Unless these tests turn out differently, LG confirms 6.000 Pa / 5.400 Pa.

** 1) 1st year. min. 98,5%. 2) After 2nd year. max. 0.33% annual degradation. 3) Min. 90.6% for 25 years.

LG NeON®H+

420W | 415W 410W | 405W


132 Cells

LG's new module, NeON® H, adopts CELLO technology. CELLO technology replaces busbars with thin wires to enhance power output and reliability. NeON® H- demonstrates LG's efforts to increase customer's values beyond efficiency. It features enhanced warranty, durability, performance under real environment, and aesthetic design suitable for roofs.









Key features



Enhanced Performance Warranty

LG NeON® H⁺ has an enhanced performance warranty. After 25 years, LG NeON® H is guaranteed at least 90.6% of initial performance.



Better Performance on a Sunny Day

LG NeON® H⁺ now performs better on a sunny days thanks to its improved temperature coefficient.



25 Years Product Warranty

In addition to the extended performance guarantee LG also offers a strong product guarantee for 25 years.



Outstanding Durability

With its reinforced frame design, LG NeON® Hcan endure a front load up to 6,000Pa, and a rear load up to 5,400Pa.

About LG Electronics

Mechanical Properties

Micchanical Froperties			
Cells	132 (6 x 22)		
Cell Vendor	LG		
Cell Type	Monocrystalline/N-type		
Number of Busbar	9 (Multi Wire Busbar)		
Dimensions (L x W x H)	1,880 x 1,042 x 40 mm		
Weight	19,7 kg		
Connector (Type/Maker)	MC4 / Stäubli		
	6,000Pa (Front)		
Mechanical Test Load':	5,400Pa (Rear)		
Junction Box	IP68 with 3 Bypass Diodes		
Length of Cables	2 x 1,400 mm		
Front cover	Tempered Glass with AR Coating		
Frame	Anodized Aluminum		

^{*}Manufacturer Declaration according to IEC 61215: 2005

Certifications and Warranty

Certifications and vvarranty				
Certifications	IEC 61215-1/-1-1/2:2016, IEC 61730-1/2:2016			
	OHSAS 18001			
	ISO 9001, ISO 14001			
Ammonia Corrosion Test	IEC 62716 : 2013			
Salt Mist Corrosion Test	IEC 61701 : 2011 Severity 6			
Module Fire Performance	Class C, Fire Class 1 (Italy)			
Product Warranty	25 years			
Output Warranty of Pmax (Measurement Tolerance ± 3%)	25 years linear warranty¹			

¹ 1) 1st year min. 98,5 %. 2) After 2nd year max. 0.33 % annual degradation. 3) Min. 90.6 % for 25 years.

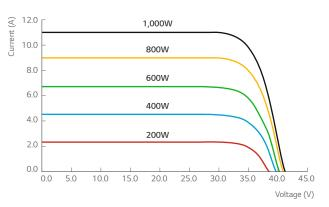
Temperature Coefficients

NMOT ³	42 ± 3 ℃
Pmpp	-0.33 %/°C
Voc	-0.26 %/°C
Isc	0.04 %/°C

Packaging Configuration

Number of Modules Per Pallet	[EA]	25
Number of Modules Per 40ft HQ Container	[EA]	600
Packaging Box Dimensions (LxWxH)	[mm]	1,960 x 1,120 x 1,221
Packaging Box Gross Weight	[kg]	530

Characteristic Curves



Electrical Properties (STC2)

Model		LG420N3C	LG415N3C	LG410N3C	LG405N3C
Maximum Power Pmax	[W]	420	415	410	405
MPP Voltage Vmpp	[V]	38.3	37.9	37.5	37.1
MPP Current Impp	[A]	10.97	10.95	10.94	10.92
Open Circuit Voltage (Voc, ± 5%)	[V]	45.6	45.4	45.2	45.0
Short Circuit Current (Isc, ± 5%)	[A]	11.54	11.49	11.44	11.40
Module Efficiency	[%]	21.4	21.2	20.9	20.7
Operating Temperature	[°C]	-40 ~ +85			
Maximum System Voltage	[V]	1,000			
Maximum Series Fuse Rating	[A]	20			
Power Tolerance	[%]	0~+3			

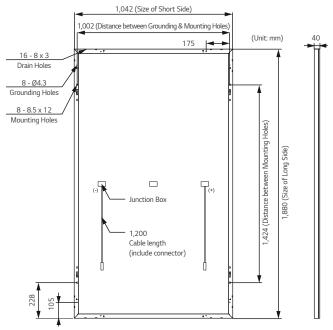
 $^{^2}$ 1) STC (Standard Test Condition): Irradiance 1,000 W/m 2 , Module Temperature 25 °C, AM 1.5. , Measure Tolerance

Electrical Properties (NMOT³)

Liectrical Properties (MNOT)					
Model		LG420N3C	LG415N3C	LG410N3C	LG405N3C
Maximum Power Pmax	[W]	317	313	309	305
MPP Voltage Vmpp	[V]	36.1	35.7	35.3	34.9
MPP Current Impp	[A]	8.79	8.77	8.76	8.75
Open Circuit Voltage Voc	[V]	43.0	42.8	42.6	42.4
Short Circuit Current Isc	[A]	9.29	9.25	9.21	9.18

 $^{^3}$ NMOT (Nominal Module Operating Temperature) : Irradiance 800 W/m2, Ambient temperature 20 °C, Wind speed 1 m/s, Spectrum AM 1.5

Dimensions (mm)



The distance between the center of the mounting/grounding holes



All details in this data sheet comply with DIN EN 50380. Subject to errors and alterations. Date: 01/2022

Document: DS-N3C-V6-EN-202201

Copyright © 2021 LG Electronics. All rights reserved.





[#]Mechanical Test Loads 5400 Pa / 4000 Pa based on IEC61215-2 : 2016 (Test Load = Design Load x Safety Factor (1.5))